




European Collection

2015



Berlin






Fuel:	Wood Burning
Output:	7kW
Efficiency:	78%
Energy Class:	А
Flue Size:	125mm
Finish:	Cast Iron





Zurich





Fuel:	Wood Burning
Output:	8kW
Efficiency:	78%
Energy Class:	A
Flue Size:	125mm
Finish:	Cast Iron / Stee
External Air:	Yes








Zurich - Steel with Pedestal





Fuel:	Wood Burning
Output:	8kW
Efficiency:	78%
Energy Class:	А
Flue Size:	125mm
External Air:	Yes







Orion 700 - Freestanding





Fuel:	Multi Fuel
Output:	12kW
Efficiency:	80%
Energy Class:	А
Flue Size:	152mm
External Air	Yes













Fuel:	Multi Fuel
Output:	6kW
Efficiency:	82%
Energy Class:	А
Flue Size:	152mm
Finish:	Steel
External Air:	Yes









Fuel:	Multi Fuel
Output:	8kW
Efficiency:	81%
Energy Class:	А
Flue Size:	152mm
Finish:	Steel
External Air:	Yes

















Fuel:	Multi Fuel
Output:	9kW
Efficiency:	81%
Energy Class:	Α
Flue Size:	152mm
Finish:	Steel
External Air:	Yes










Fuel:	Multi Fuel
Output:	10kW
Efficiency:	80%
Energy Class:	А
Flue Size:	152mm
Finish:	Steel
External Air:	Yes









Faro 600 - Double Sided





Fuel:	Multi Fuel
Output:	10kW
Efficiency:	78%
Energy Class:	А
Flue Size:	152mm
Finish:	Steel
External Air:	Yes





Faro 700 - 16kW Boiler






Fuel:	Multi Fuel
Output:	16kW (54,624BTU)
Power to Water:	11kW (37,554BTU)
Power to Room:	5kW (17,070BTU)
Efficiency:	79%
Energy Class:	A
Flue Size:	178mm
Finish:	Steel
External Air:	Yes









Faro 700 - 21kW Boiler







Fuel:	Multi Fuel
Output:	21kW (71,694BTU)
Power to Water:	15kW (51,210BTU)
Power to Room:	6kW (20,484BTU)
Efficiency:	79%
Energy Class:	А
Flue Size:	178mm
Finish:	Steel
External Air:	Yes





Faro 700 - 21kW Boiler Double Sided Control External Air












Multi Fuel 21kW (71,694BTU) 15kW (51,210BTU) Power to Water: 6kW (20,484BTU) Power to Room: Efficiency: Energy Class: Flue Size: 178mm Finish: External Air:













Fuel:	Multi Fuel
Output:	6kW
Efficiency:	82%
Energy Class:	А
Flue Size:	152mm
Finish:	Steel
External Air:	Yes











Fuel:	Multi Fuel
Output:	8kW
Efficiency:	81%
Energy Class:	А
Flue Size:	152mm
Finish:	Steel
External Air:	Yes















Fuel:	Wood Burning
Output:	12kW
Efficiency:	80%
Energy Class:	А
Flue Size:	152mm
Finish:	Steel
External Air:	Yes



















Lisbon 900 - Double Sided






Fuel:	Wood Burning
Output:	14kW
Efficiency:	78%
Energy Class:	А
Flue Size:	152mm
Finish:	Steel
External Air:	Yes









Porto 400





Fuel:	Multi Fuel
Output:	6kW
Efficiency:	82%
Energy Class:	А
Flue Size:	152mm
Finish:	Steel





Porto 600






Fuel:	Multi Fuel
Output:	10kW
Efficiency:	80%
Energy Class:	А
Flue Size:	152mm
Finish:	Steel
1 11 1151 1.	Steel










Porto 600 - Double Sided





	Fuel:	Multi Fuel
	Output:	10kW
	Efficiency:	78%
	Energy Class:	А
	Flue Size:	152mm
	Finish:	Steel





Alvor 400





Fuel:	Wood Burning
Output:	6kW
Efficiency:	82%
Energy Class:	A
Flue Size:	152mm
Finish:	Steel
External Air:	Yes









Alvor 600













Fuel:	Wood burning
Output:	10kW
Efficiency:	80%
Energy Class:	Α
Flue Size:	152mm
Finish:	Steel
External Air:	Yes



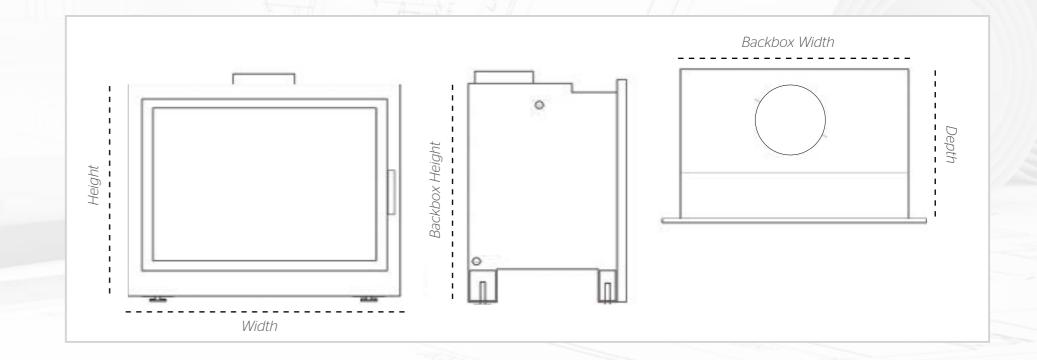


Tech Specs

	Height	Width	Depth	Backbox Height	Backbox Width	Flue
Berlin 7	614mm	452mm	406mm	-	-	125mm
Zurich 8 - Cast Iron	1052mm	515mm	472mm	-	-	125mm
Zurich 8 - Steel with Pedestal	1052mm	515mm	472mm	-	-	125mm
Orion 700 - Freestanding	750mm	715mm	370mm	-	-	152mm
Faro 400	575mm	455mm	350mm	550mm	400mm	152mm
Faro 500	625mm	570mm	350mm	550mm	500mm	152mm
Faro 55	735mm	610mm	350mm	660mm	540mm	152mm
Faro 600	625mm	670mm	350mm	550mm	600mm	152mm
Faro 600 - Double Sided	625mm	670mm	430mm	550mm	600mm	152mm
Faro 700 - 16kW Boiler	650mm	757mm	555mm	580mm	690mm	152mm
Faro 700 - 21kW Boiler	650mm	757mm	555mm	740mm	690mm	152mm
Faro 700 - 21kW Boiler Double Sided	650mm	757mm	600mm	680mm	615mm	152mm
Lisbon 400	625mm	475mm	375mm	550mm	400mm	152mm
Lisbon 500	625mm	575mm	375mm	550mm	500mm	152mm
Lisbon 700	625mm	765mm	375mm	550mm	690mm	152mm
Lisbon 900	625mm	960mm	375mm	550mm	890mm	152mm
Lisbon 900 - Double Sided	625mm	960mm	430mm	550mm	890mm	152mm
Porto 400	575mm	455mm	370mm	515mm	400mm	152mm
Porto 600	575mm	650mm	370mm	515mm	590mm	152mm
Porto 600 - Double Sided	575mm	650mm	430mm	515mm	590mm	152mm
Alvor 400	575mm	455mm	370mm	520mm	400mm	152mm
Alvor 600	575mm	640mm	370mm	520mm	590mm	152mm

^{**}Dimensions are of stove only including frame further space should be allocate for collars, pipework etc. **All dimensions are correct at time of print

Dackhov





A Henley stove with this icon features a tertiary air system. This creates a cleanburn system where hot air is pushed into the firebox above the normal height of the fire. This allows the excess gasses to combust given a cleaner burn.



European standard of test for stoves fired by solid fuel, Incorporating corrigenda September 2003, June 2006 and August



A Henley stove with this icon means that the stove is fully compliant with regulations for fully passive houses.

July 2015



A Henley stove with this icon has an external air facility allowing the air to come directly from outside your building rather than through a vent in the room.

This is required for heat recovery systems External Air in new build projects.



All Henley stoves come with a 5 year warranty on the body of the stove.



^{***} All stove measurments, stove drawings and boiler pipe drawings can be found on www.henleystoves.com


^{***} All information is correct at time of print however for more up to date information visit www.henleystoves.com

^{***} Picture are for illustration purposes and some designs may have changed before going to print

www.henleystoves.com









Herley UK
Helf Aprelindustrial Estate, Straight Furlang
Pymoor, Dy Cembridgeshire, C86.395 UK
Errall, info@hanleystoves.com